CREEKER CLOTHING



2020-2021

ORDERING INFORAMATION AND CATALOGUE



GARDEN CREEK SCHOOL





Dear Creeker Families,

Once again, we are pleased to announce that Garden Creek School clothing will be made available to families for purchase. This year, we are excited to offer clothing in colours that have not been offered in the past. We have also added some additional items never offered, including sweatpants, winter toques, and community face masks. We hope this expanded catalogue provides families with a variety from which to consider.

Please note that this will be the only time to purchase Creeker Clothing during the 2020-2021 school year.

The deadline to place clothing orders is Thursday, November 12th.

LATE ORDERS WILL NOT BE ACCEPTED

All orders must be made online via Cashless Schools. Families are <u>NOT</u> required to return an order form to homeroom teachers. We are unable to offer exchanges or refunds in the event of your ordering error. Please be sure to provide the correct information when ordering to ensure accuracy.

Unfortunately, due to COVID-19 restrictions, we are not able to offer in-person size fittings. Attached is a catalogue providing a detailed overview of clothing items, including available sizes, colour options, specifications, and size charts. Families are encouraged to follow size charts when ordering.

Please note that we cannot guarantee orders will be processed and delivered in time for Christmas.

Creeker Clothing is not a school fundraiser. In an effort to make clothing affordable and available to as many families as possible, prices have been rounded up to the closest dollar from prices quoted by our local supplier.


Please direct any questions or concerns to Mr. Tobin at kevin.tobin@nbed.nb.ca

We look forward to seeing Creeker apparel throughout the hallways in the coming months. Thank you for ordering.

ATC Everyday Cotton Youth T-Shirt (Unisex)

\$13.00

tax included



Available Youth Sizes

Extra Small

Small

Medium

Large

Extra Large

* Please refer to the sizing chart below for accurate measurements.

White Kelly Green Dark Green Dark Heather Gray Black White Kelly Green Dark Green Dark Heather Gray Black Ones a Greeker Always a Greeker Always a Greeker Always a Greeker Always a Greeker

| ATC1000Y - ATC™ Everyday Cotton Youth Tee | | | | | | | | |
|---|-----|-------------|-----|-----|-----|--|--|--|
| GARMENT MEASUREMENTS | | | | | | | | |
| Size | XS | XS S M L XL | | | | | | |
| Chest - Half Measure | 14" | 16" | 17" | 18" | 19" | | | |
| Chest - Full Measure | 28" | 32" | 34" | 36" | 38" | | | |
| Body Length from HPS | 19" | 21" | 23" | 25" | 27" | | | |
| Sleeve Length from CB 11 3/4" 13 3/4" 14 3/4" 15 3/4" 16 3/4" | | | | | | | | |


| YOUTH General Sizing Guide | | | | | | | | | |
|----------------------------|-----------------|-------------|-----------------|-------------|-------------|--|--|--|--|
| Size | XS | S | М | L | XL | | | | |
| Numeric Size | 2-4 | 6-8 | 10-12 | 14-16 | 18-20 | | | | |
| Chest | 24"-26" | 26"-28" | 28"-30" | 30"-32" | 32"-35" | | | | |
| Waist | 22 1/2"-23 1/2" | 23"-24 1/2" | 24 1/2"-25 1/2" | 25 1/2"-27" | 27"-29" | | | | |
| Sleeve Length-CB | 24"-25" | 25"-26" | 26"-27 1/2" | 27 1/2"-29" | 29 1/2"-31" | | | | |



ATC Everyday Cotton Adult T-Shirt (Unisex)

\$13.00

tax included



Available Adult Sizes Small Medium Large Extra Large 2XL 3XL 4XL 5XL 6XL * Please refer to the sizing chart below for accurate measurements.



| ATC1000 - ATC™ Everyday Cotton Tee | | | | | | | | | |
|------------------------------------|----------------------|---------|---------|---------|---------|---------|---------|---------|---------|
| GARMENT MEASUREMENTS | GARMENT MEASUREMENTS | | | | | | | | |
| Size | S | M | L | XL | 2XL | 3XL | 4XL | 5XL | 6XL |
| Chest - Half Measure | 18" | 20" | 22" | 24" | 26" | 28" | 30" | 32" | 34" |
| Chest - Full Measure | 36" | 40" | 44" | 48" | 52" | 56" | 60" | 64" | 68" |
| Body Length from HPS | 28" | 29" | 30" | 31" | 32" | 33" | 34" | 35" | 36" |
| Sleeve Length-CB | 16 3/4" | 17 3/4" | 18 3/4" | 19 3/4" | 20 3/4" | 21 3/4" | 22 3/4" | 23 3/4" | 24 3/4" |

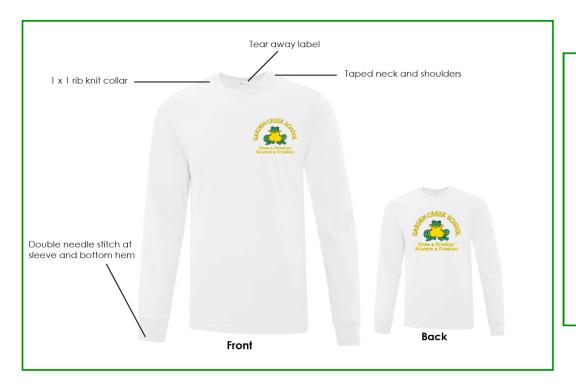
| ADULT General Sizing Guide | | | | | | | | | |
|----------------------------|-------------|---------|---------|---------|---------|---------|-------------|-------------|-------------|
| Size | S | М | L | XL | 2XL | 3XL | 4XL | 5XL | 6XL |
| Chest | 34"-36" | 38"-40" | 42"-44" | 46"-48" | 50"-52" | 54"-55" | 56"-57" | 58"-61" | 61"-64" |
| Waist | 29"-32" | 32"-35" | 35"-38" | 38"-41" | 41"-44" | 44"-47" | 47"-50" | 50"-53" | 53"-56" |
| Sleeve Length-CB | 32"-33 1/2" | 34"-35" | 35"-36" | 36"-37" | 37"-38" | 38"-39" | 38 1/2"-39" | 39"-39 1/2" | 39 1/2"-40" |



ATC Everyday Cotton Youth Long Sleeve (Unisex)

\$17.00

tax included



Available Youth Sizes

Extra Small

Small

Medium

Large

Extra Large

* Please refer to the sizing chart below for accurate measurements.

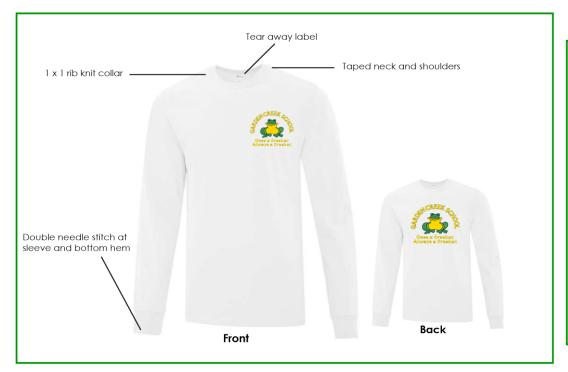
White Kelly Green Dark Green Dark Heather Gray Black Ones a Creaker. Always a Creaker.

ATC1015Y - ATC™ Everyday Cotton Long Sleeve Youth Tee GARMENT MEASUREMENTS Size XS S M XL Chest - Half Measure 14" Chest - Full Measure 28" 32" 34" 36" 38" Body Length from HPS 21" 19" 23" 25" 27" Sleeve Length from CB 21 1/2" 24 1/2 27 1/2" 30 1/2 33 1/2

| YOUTH General Sizing Guide | | | | | |
|----------------------------|-----------------|-------------|-----------------|-------------|-------------|
| Size | XS | S | M | L | XL |
| Numeric Size | 2-4 | 6-8 | 10-12 | 14-16 | 18-20 |
| Chest | 24"-26" | 26"-28" | 28"-30" | 30"-32" | 32"-35" |
| Waist | 22 1/2"-23 1/2" | 23"-24 1/2" | 24 1/2"-25 1/2" | 25 1/2"-27" | 27"-29" |
| Sleeve Length-CB | 24"-25" | 25"-26" | 26"-27 1/2" | 27 1/2"-29" | 29 1/2"-31" |

ATC Everyday Cotton <u>Adult</u> Long Sleeve (Unisex) \$17.00

tax included



Available Adult Sizes Small Medium Large Extra Large 2XL 3XL 4XL * Please refer to the sizing chart below for accurate measurements.



| ATC1015 - ATC™ Everyday Cotton Long Sleeve Tee | | | | | | | | |
|--|----------------------|---------|---------|---------|---------|-----|---------|--|
| GARMENT MEASUREMENTS | GARMENT MEASUREMENTS | | | | | | | |
| Size | S | М | L | XL | 2XL | 3XL | 4XL | |
| Chest - Half Measure | 18" | 20" | 22" | 24" | 26" | 28" | 30" | |
| Chest - Full Measure | 36" | 40" | 44" | 48" | 52" | 56" | 60" | |
| Body Length from HPS | 28" | 29" | 30" | 31" | 32" | 33" | 34" | |
| Sleeve Length-CB | 34 1/2" | 35 1/2" | 36 1/2" | 37 1/2" | 38 1/2" | 39" | 39 1/2" | |

ATC Everyday Fleece Youth Hooded Sweatshirt (Unisex)

\$32.00

tax included



Available Youth Sizes

* NOT AVAILABLE IN EXTRA SMALL

Small

Medium

Large

Extra Large

* Please refer to the sizing chart below for accurate measurements.

Available Colours

White

Kelly Green

CRE STATE Ones a Calvays a

Dark Green



Black



ATCY2500 - ATC™ Everyday Fleece Hooded Youth Sweatshirt

| GARMENT MEASUREMENTS | | | | | | | | |
|----------------------|---------|-----|---------|---------|--|--|--|--|
| Size | S | M | L | XL | | | | |
| Chest - Half Measure | 16" | 17" | 18" | 20" | | | | |
| Chest - Full Measure | 32" | 34" | 36" | 40" | | | | |
| Body Length from HPS | 20 1/2" | 23" | 25" | 26 1/2" | | | | |
| Sleeve Length-CB | 25" | 28" | 30 1/2" | 33" | | | | |

| YOUTH General Sizing Guide | | | | | | | | |
|----------------------------|-------------|-----------------|-------------|-------------|--|--|--|--|
| Size | S | M | L | XL | | | | |
| Numeric Size | 6-8 | 10-12 | 14-16 | 18-20 | | | | |
| Chest | 26"-28" | 28"-30" | 30"-32" | 32"-35" | | | | |
| Waist | 23"-24 1/2" | 24 1/2"-25 1/2" | 25 1/2"-27" | 27"-29" | | | | |
| Sleeve Length-CB | 25"-26" | 26"-27 1/2" | 27 1/2"-29" | 29 1/2"-31" | | | | |



ATC Everyday Fleece Adult Hooded Sweatshirt (Unisex)

\$32.00

tax included



Available Adult Sizes

Small

Medium

Large

Extra Large

2XL

3XL

4XL

* Please refer to the sizing chart below for accurate measurements.

Available Colours

White

Kelly Green

Ones a Dresker
Always a Greeker

Dark Heather Gray



Black



ATCF2500 - ATC™ Everyday Fleece Hooded Sweatshirt

| GARMENT MEASUREMENTS | | | | | | | |
|--------------------------------|---------|---------|---------|---------|---------|---------|---------|
| Size | s | M | L | XL | 2XL | 3XL | 4XL |
| Chest - Half Measure | 20" | 22" | 24" | 26" | 28" | 30" | 32" |
| Chest - Full Measure | 40" | 44" | 48" | 52" | 56" | 60" | 64" |
| Body Length from HPS (At back) | 27 1/2" | 28 1/2" | 29 1/2" | 30 1/2" | 31 1/2" | 32 1/2" | 33 1/2" |
| Sleeve Length-CB | 34 1/2" | 35 1/4" | 36" | 36 3/4" | 37 1/2" | 38 1/4" | 39" |

Dark Green

| ADULT General Sizing Guide | | | | | | | |
|----------------------------|-------------|---------|---------|---------|---------|---------|-------------|
| Size | S | М | L | XL | 2XL | 3XL | 4XL |
| Chest | 34"-36" | 38"-40" | 42"-44" | 46"-48" | 50"-52" | 64"-66" | 56"-57" |
| Waist | 29"-32" | 32"-35" | 35"-38" | 38"-41" | 41"-44" | 44"-47" | 47"-50" |
| Sleeve Length-CB | 32"-33 1/2" | 34"-35" | 35"-36" | 36"-37" | 37"-38" | 38"-39" | 38 1/2"-39" |



ATC Everyday Fleece Youth Sweatpants (Unisex)

\$32.00

tax included



Available Youth Sizes

- * ONLY AVAILABLE IN YOUTH SIZES
- * NOT AVAILABLE IN EXTRA SMALL

Small

Medium

Large

Extra Large

* Please refer to the sizing chart below for accurate measurements.

Available Colours

Dark Heather Gray

Black





ATCY2800 - ATC™ Everyday Fleece Youth Sweatpants

| GARMENT MEASUREMENTS | | | | | | | | |
|------------------------------|---------|---------|---------|---------|--|--|--|--|
| Size | S | M | L | XL | | | | |
| Numeric Size | 6-8 | 10-12 | 14-16 | 18-20 | | | | |
| Waist - Relaxed Half Measure | 10 1/2" | 11 1/2" | 12 1/2" | 13 1/2" | | | | |
| Waist - Relaxed Full Measure | 21" | 23" | 25" | 27" | | | | |
| Inseam (from crotch seam) | 22 1/2" | 25" | 25" | 27" | | | | |

| YOUTH General Sizing Guide | | | | |
|----------------------------|-------------|-----------------|-------------|---------|
| Size | S | M | L | XL |
| Numeric Size | 6-8 | 10-12 | 14-16 | 18-20 |
| Waist | 23"-24 1/2" | 24 1/2"-25 1/2" | 25 1/2"-27" | 27"-29" |



12" Knit Toque with Pom Pom

\$18.00

tax included



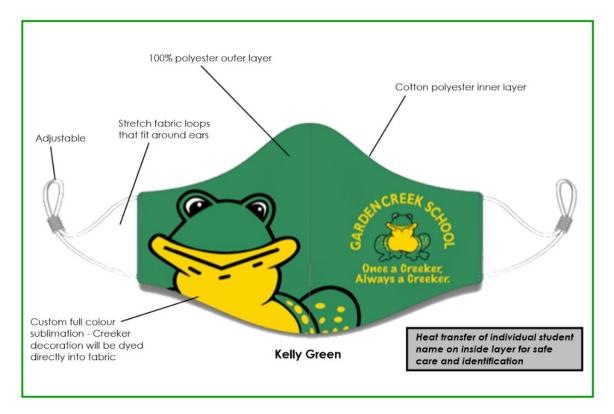
* ONLY AVAILABLE IN YOUTH SIZES

* ONE SIZE FITS ALL

2 Piece Community Face Mask

\$15.00

tax included





Available Sizes

Small Ideal for K-2 students

Large

Ideal for 3 - 5 students

Extra Large

* Please refer to the sizing chart below for accurate measurements.

2 PIECE FACE MASK

| SIZING | S | L | XL | TOLERANCES |
|--------------------------|--------|--------|--------|------------|
| WIDTH (EAR TO EAR) | 6 3/4" | 7 3/8" | 8" | +/- 3/8" |
| HEIGHT (NOSE TO CHIN) | 5 1/8" | 5 7/8" | 6 1/2" | +/- 1/2" |
| EAR LOOPS (TOTAL LENGTH) | 5 1/2" | 6 5/8" | 6 5/8" | +/- 3/8" |

